

Phosphates blue Colorimetric Analyzer

Compact online analyzer for measurement of phosphates in water

APPLICATION FIELDS

- Power Utility
- Cooling water
- Drinking water
- Boiler feedwater
- Industrial and municipal wastewater
- Surface water



ADVANTAGES / FEATURES

• Different compartments

To ensure complete separation between the electronics (upper case) and the wet part (lower case).

Low reagents consumption

Minimum operating cost by small reagent consumption, only 1 L for the 16 mm cell, 1.5 L for the 26 mm cell of each reagent every 30 days with 15 minutes analysis frequency.

• Automatic calibration / validation / cleaning

Validation, cleaning and calibration are standard features which significantly reduce downtime and operator intervention ensuring the most accurate results are obtained. Free selectable validation, cleaning and calibration intervals.

Wide measuring range

The determination ranges of the Analyzer vary from 0.01 ppm $P-PO_4$ to a maximum range of 2 - 400 ppm $P-PO_4$ (1200 ppm PO_4) using internal dilution module.

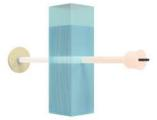
• Factory tested, ready for installation and operation Just connect the power, sample, and reagent lines and the analyzer is fully operational.

• Large color touchscreen

The colorimeter is equipped with a graphic touchscreen interface showing measured values and status information. Easy access to menus and functions. Integrated datalogger with USB download.

• Measurement principle

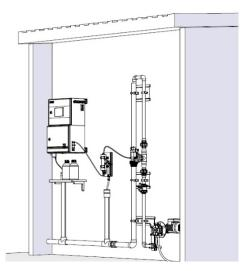
Molybdate reacts in acid medium with orthophosphate to form phosphomolybdic acid, which is then reduced to intensely colored molybdenum blue. The absorbance intensity is proportional to the phosphate concentration in the sample and is determined at 850 nm.



TECHNICAL SPECIFICATIONS

INSTALLATION EXAMPLE

Measured parameter	phosphates
Measuring principle	Differential colorimetric absorbance.
Measuring range	0.01 - 4 ppm P-PO ₄ (12.5 ppm PO ₄) (Ø 26 mm) 0.05 - 10 ppm P-PO ₄ (30 ppm PO ₄) (Ø 16 mm)
Reproducibility	± 5 ppb / ± 5% (Ø 26 mm) ± 10 ppb / ± 5% (Ø 16 mm)
Analysis Frequency	Freely programmable, batch near- continuous analysis.
Cycle time	9 minutes, including conditioning before analysis cycle and rinsing after measuring.
Termoregulation	Not necessary.
Sample	Pressure-free vessel Temperature: 5 - 50 °C (41 - 122 °F) Flow Rate: 80 to 500 mL/min Connection: 6 mm (¼-in.)
Drain	Pressure-free, atmospheric drain Connection: 12 mm (½-in.)
N° of streams	1, 2 with integrated switching valve
Dimensions (H x W x D)	604 x 380 x 242 mm (23.6 x 14.8 x 9.4 in)
Weight	Approx. 20 Kg (44 lbs)
Power Supply	Voltage: 100 - 240 VAC 50/60 Hz standard or 24 VDC (option) Power consumption: max. 80 VA
Outputs	2 x 4-20 mA outputs for measured data Modbus RTU RS485
Alarms	2 SPDT programmable potential free relays
Digital Input	Remote start/stop, start extra cycle, skip idle time, emergency stop
Working Temperature	5 - 45 °C (41 - 113 °F)
Humidity	10 to 90% RH (indoor use only)
Installation	Wall mount (standard), bench top support or panel mount (options).
Protection Grade	IP54



The analyzer is easily installed in a minimum amount of wall space.

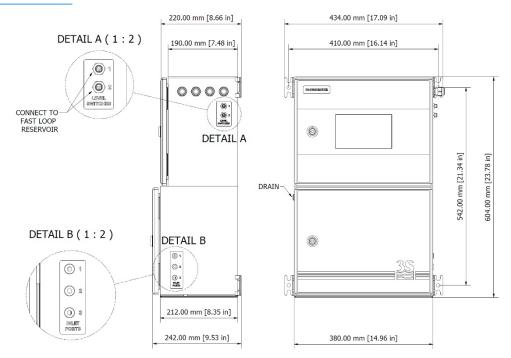
In the picture are included the optional accessories:

- a) A46ERLS000 Fast Loop external reservoir with level switch
 b) A46SF10020 Filtration unit 100 micron 230 VAC (other mesh size and input voltages available)
- c) A46SPP0000 Sampling Pump

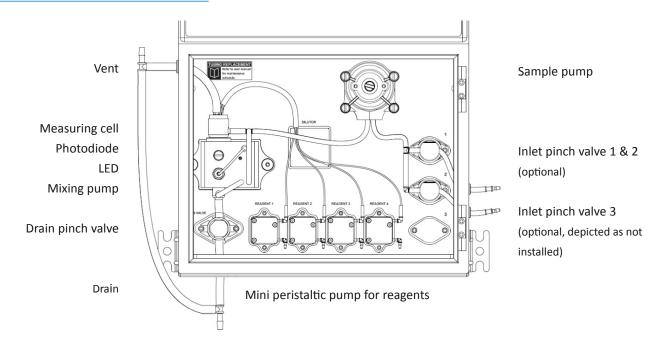
Other accessories, including external dilutors to increase the analyzer range and different kind of sample reservoirs are also available. See our website for more info.



TECHNICAL DRAWING



HYDRAULIC COMPARTMENT VIEW



PRODUCT CODES

CL3-2-850-0-16-PO4
CL3-2-850-2-16-PO4
CL3-2-850-3-16-PO4
CL3-2-850-0-26-PO4
CL3-2-850-2-26-PO4
CL3-2-850-3-26-PO4

Colorimeter, one inlet port, 16 mm cell Colorimeter, two inlet ports, 16 mm cell Colorimeter, three inlet ports, 16 mm cell Colorimeter, one inlet port, 26 mm cell Colorimeter, two inlet ports, 26 mm cell Colorimeter, three inlet ports, 26 mm cell